

OSWELL E-GROUP LIMITED

www.eoswell.com

SH618-100&120A

HIGH POWER LATCHING RELAY



Contact Specifications

1. Contact Form: 1A (Release), 1B (Operate)

Default Form

2. Contact Material: AgSnO₂

3. Contact Resistance:

 $\leq 2 \,\mathrm{m}\Omega \, (1\mathrm{A/6VDC})$

Characteristics:

AMBIENT TEN	MP.	-40°C∼+85°C			
AMBIENT HU	MIDITY	≤75%RH			
VIBRATION R	ESISTANCE	10-55Hz, 0.5mm			
		(Double Amplitude)			
SHOCK RESIS	TANCE	98m/s^2			
RELATIVE HU	MIDITY	45%~85%			
INSULATION RESISTANCE		1000 MΩ(500VDC)			
DIELECTRIC	BETWEEN	2000 VAC 50/60Hz			
STRENGTH	CONTACTS	(1 minute)			
	BETWEEN	4000 VAC 50/60Hz			
	CONTACT &	(1 minute)			
	COIL				
Electrical Life		\geq 1 x 10 ⁴ OPS			
Mechanical Life	2	≥5 x 10 ⁵ OPS			
PICK-UP TIME (At rated Voltage): ≤50ms					
RELEASE TIME (At rated Voltage): ≤50ms					
Bounce Time: ≤2ms					
Construction: DUST protected					
N.W. per unit: Approx. 75g					

Features:

Switching Current: 100A,120A max Switching Voltage: 250VAC max

Switching power: 25000VA max (100A)

30000VA max (120A)

3000A peak current/10ms, contact won't be welded

6000A peak current/10ms without explosion

Dielectric Strength: 4kV/1min

(between coil and contacts)

RoHS Compliance, UC3 Approval Dimensions (mm): 43.2*33.2*22

Coil Data (20°C)

Rated	Pick-up	Pulse	COIL RESISTANCE	
Voltage	Voltage	Duration	$X(1\pm10\%)\Omega$	
(VDC)	(VDC)	(ms) Min		
9	6.75	80	Single Coil Latching	40.5
12	9	80		72
24	18	80		288
48	36	80		1152
9	6.75	80	Double Coil Latching	20
12	9	80		36
24	18	80		144
48	36	80		576

Coil Power Consumption: Single coil 2.0W, Double Coil 4.0W

NOTICE:

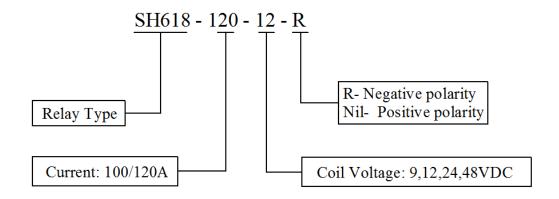
- 1. Relay is on the "release" or "operate" status when being released from stock, with the consideration of shock risen from transit an relay mounting, relay would be changed to "operate" or "release" status, therefore, when application (connecting the power supply), please reset the relay to "operate" or "release" status on request.
- 2. In order to maintain "operate" or "release" status, energized voltage to coil should reach the rated voltage, impulse width should be 5 times more than "operate" or "release" time. Do not energize voltage to "operate" coil and "release" coil simultaneously. And also long energized time (more than 1 min) should be avoided.



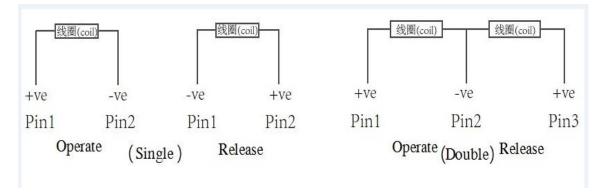
OSWELL E-GROUP LIMITED

www.eoswell.com

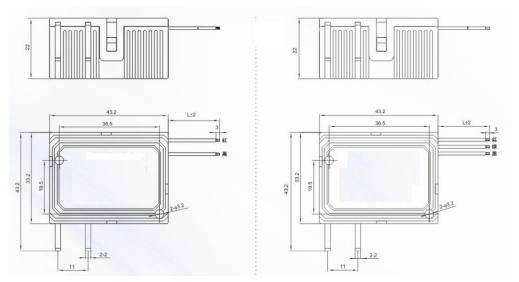
Ordering Instruction:



Wiring Diagram



Outline Dimensions (mm):



Notice: Sample tested during initial release and after any redesign or process change that may affect parameter. Specification is subject to change without notice. Please ask for the newest product specification at any moment.